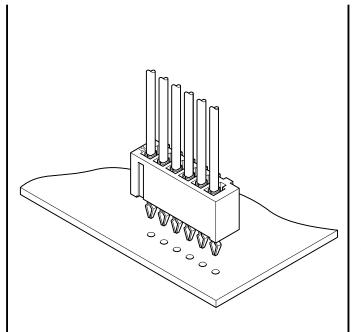


SCN CONNECTOR 2.5 mm pitch/Board-in Crimp style connectors



This 2.5 mm pitch multi-circuit board-in connector meets the needs for highdensity mounting on printed circuit boards efficiently and economically.

The connector can be used for VCRs, car stereo systems, audio products, and many other consumer-oriented electronic products.

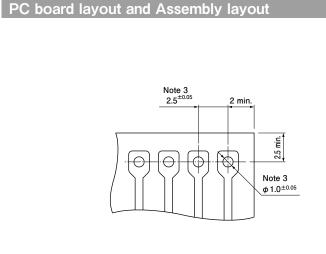
- Easy inserting contacts into housing
- Secure mounting on printed circuit boards
- Two types of contacts

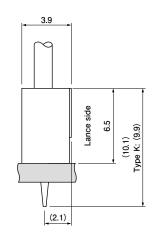
Specifications -

- Current rating: 3 A AC/DC (AWG #22)
- Voltage rating: 250 V AC/DC
- Temperature range: -25℃ to +85℃ (including temperature rise in applying electrical current)
- Insulation resistance: 1,000 MΩ min.
- Withstanding voltage: 800 VAC/minute
- Applicable wire: AWG #28 to #22
- Applicable PC board thickness: 1.2 mm, 1.6 mm
- * In using the products, refer to "Handling Precautions for Terminals and Connectors" described on our website (Technical documents of Product information page).
- * RoHS2 compliance
- * Dimensional unit: mm
- * Contact JST for details.

Standards

N° Recognized E60389





Note: 1. The above figure is the figure viewed from the soldering side.

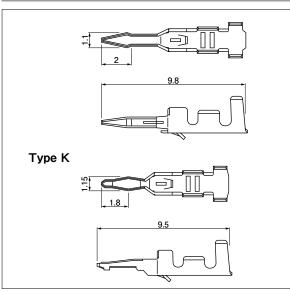
- 2. Applicable PC board thickness is 1.6 mm, and the one of Type K is 1.6 mm and 1.2 mm. 3. Contact JST for the hole size of Type K 7- circuit or more, since it differs from 1.0 ± 0.05 dia.

Tolerance for the drilling hole pitch on PCB is \pm 0.05 throughout, and shall not be cumulative over than \pm 0.05. 4. Hole dimensions differ according to the type of PC board and piercing method.

The dimensions described in the above figure should be given as reference. Contact JST for details.

SCN CONNECTOR

Contact



Model No.	Туре	Applicable wire		Insulation O.D.	Material	O'hu/real	
		mm ²	AWG #	(mm)	Material	Q ty/ reer	
SCN-001T-P1.0	_	0.08~0.33	28~22	0.9~1.7	Phosphor bronze	11,000	
SCN-001T-1.0K	κ	0.06~0.33			Brass		
Material and Finish							

Tin-plated (reflow treatment)

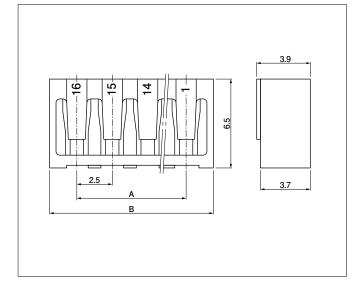
RoHS2 compliance

Note: 1. Contact JST if you require shielded wires, thin wires or other special wires. 2. Contact JST for brass products.

	Crimping machine	Applicator			
		Crimp applicator	Dies	Crimp applicator with dies	
SCN-001T-P1.0	AP-K2N	MKS-L	MK/SCN-001-10	APLMK SCN001-10	
SCN-001T-1.0K					

Note: Contact JST for fully automatic crimping applicator.

Housing



No. of	Model No.	Dimensi	O'tu faar			
circuits	woder no.	A	В	Q'ty/bag		
2	2P-SCN	2.5	6.5	1,000		
3	3P-SCN	5.0	9.0	1,000		
4	4P-SCN	7.5	11.5	1,000		
5	5P-SCN	10.0	14.0	1,000		
6	6P-SCN	12.5	16.5	1,000		
7	7P-SCN	15.0	19.0	1,000		
8	8P-SCN	17.5	21.5	1,000		
9	9P-SCN	20.0	24.0	1,000		
10	10P-SCN	22.5	26.5	1,000		
11	11P-SCN	25.0	29.0	1,000		
12	12P-SCN	27.5	31.5	1,000		
13	13P-SCN	30.0	34.0	1,000		
14	14P-SCN	32.5	36.5	1,000		
15	15P-SCN	35.0	39.0	1,000		
16	16P-SCN	37.5	41.5	1,000		
Material and Finish						

PA 66, UL94V-0, ivory

RoHS2 compliance

<For reference> As the color identification,

the following alphabet shall be put in the underlined part.

For availability, delivery and minimum order quantity, contact JST.

ex. 2P-SCN-oo

(blank) ... ivory

K...black R...red Y...yellow